

Narodowe Centrum Badań Jądrowych National Centre for Nuclear Research ŚWIERK



Preliminary radiosynthesis study of the novel ¹³¹I-labelled 1,2,3-dithiazole-based radioligand for imaging of L-amino acid transporters (LAT1)

M. Pocięgiel, J. Pijarowska-Kruszyna, A. Jaroń, P. Garnuszek, R. Mikołajczak

National Centre for Nuclear Research, Radioisotope Centre POLATOM, Otwock, Poland

AIM

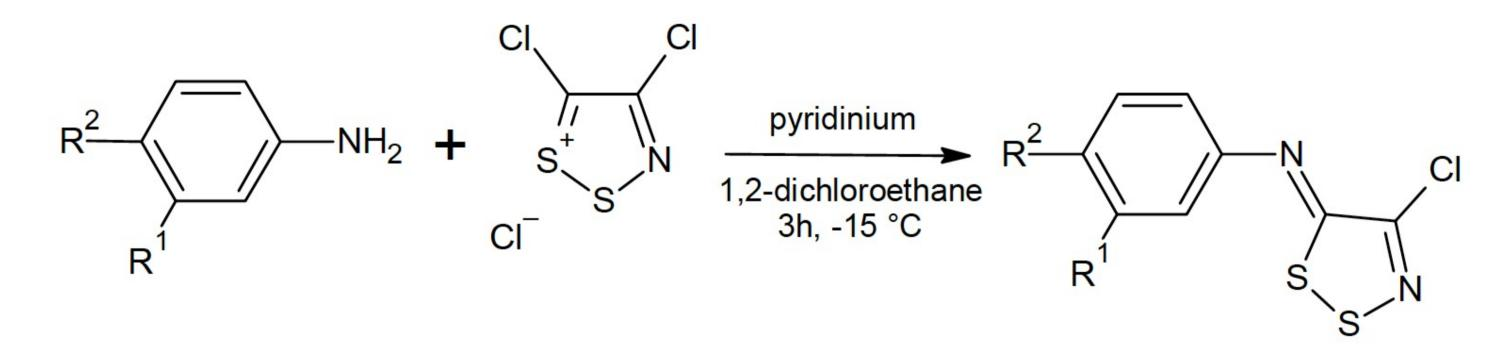
The L-type amino acid transporter (LAT1) is considered as pharmacological target for cancer. This system is highly expressed in many types of cancer and contributes to tumor growth and survival [1,2]. Recently, the new inhibitors of the human LAT1 transporter based on the 1,2,3-dithiazole scaffold were reported [3]. In this study, fluorine and iodinecontaining compounds with high inhibition of LAT1 (>90%): 4-chloro-N-(3-fluorophenyl)-5H-1,2,3-dithiazol-5-imine (3DFA), 4-chloro-N-(4-fluorophenyl)-5H-1,2,3-dithiazol-5-imine (4DFA), 4-chloro-N-(3-iodophenyl)-5H-1,2,3-dithiazol-5-imine (3DIA) and 4-chloro-N-(4-iodophenyl)-5H-1,2,3-dithiazol-5-imine (4DIA) were selected as potential radioligand. The specific aim of this work was to developed an efficient and convenient method for radiosynthesis of ¹³¹I-agents. We hypothesize that ¹³¹I-compounds could be synthesized at high yield as a result of Cu(II) catalyzed aromatic nucleophilic substitution (S_NAr) reaction using iodine-131 from the appropriate precursors based on boronic acid pinacol esters (3ABAPE and 4ABAPE).

MATERIALS AND METHODS

SYNTHESIS OF PRECURSOR

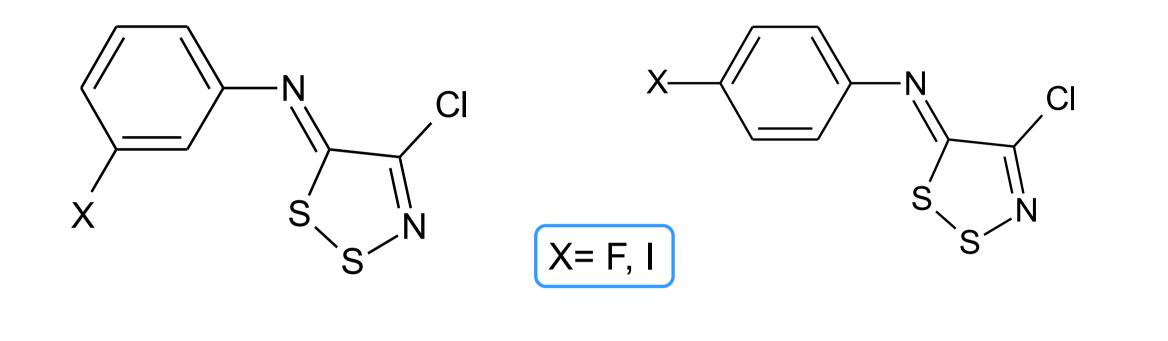
SYNTHESIS OF REFERENCE STANDARD (RS)

The synthetic approach was adopted based upon the published procedures [3,4], with some modifications. The essential feature of this path was the reaction of a primary aromatic amine with 4,5-dichloro-1,2,3-dithiazolium chloride (Appel's salt). The target precursors 4-chloro-N-(3-pinacolboronatephenyl)-5H-1,2,3-dithiazol-5-imine (3ABAPE) and 4-chloro-N-(4-pinacolboronatephenyl)-5H-1,2,3-dithiazol-5-imine (4ABAPE) were obtained by condensation of Appel's salt with 3- or 4-aminophenylboronic acid pinacol esters.



Substrate		Product		Yield
R ¹	R ²	R ¹	R ²	[70]
	H —		H –	70
		4-chloro- <i>N</i> -(3-pinacolboronatephenyl)- <i>5H</i> -1,2,3- dithiazol-5-imine (3ABAPE)		

The non-radioactive derivatives as reference standards (3DFA, 4DFA, 3DIA, 4DIA) were synthesized in an analogous manner using 3- or 4-fluoroaniline or 3or 4-iodoaniline as a substrate. The crude products were purified by flash chromatography and crystallized from pentane [3]. Overall production yield for synthesis standards were: 3DFA (90%), 4DFA (94%), 3DIA (97%), 4DIA (99%).



IODINE-131 RADIOSYNTHESIS

Copper mediated radiosynthesis using the obtained precursor 4ABAPE and iodine-131 was performed under mild conditions. The crude radioligand 4-chloro-N-(4-([¹³¹I]iodophenyI)-5H-1,2,3-dithiazol-5-imine ([¹³¹I]4DIA) was initially purified using SiO₂ cartridge. Both analytical radio-TLC and HPLC analyses demonstrated high radiochemical purity (RCP) of more than 98% (n=3). The typical HPLC chromatograms of 131-iodine radioligand are shown in Scheme 2. The identity of [¹³¹I]4DIA (Rt=7.48 min) was confirmed by co-injection with non-radioactive standard 4DIA (Rt=7.35 min). The results of RCP during radiosynthesis optimalization allow to start *in vitro* step.

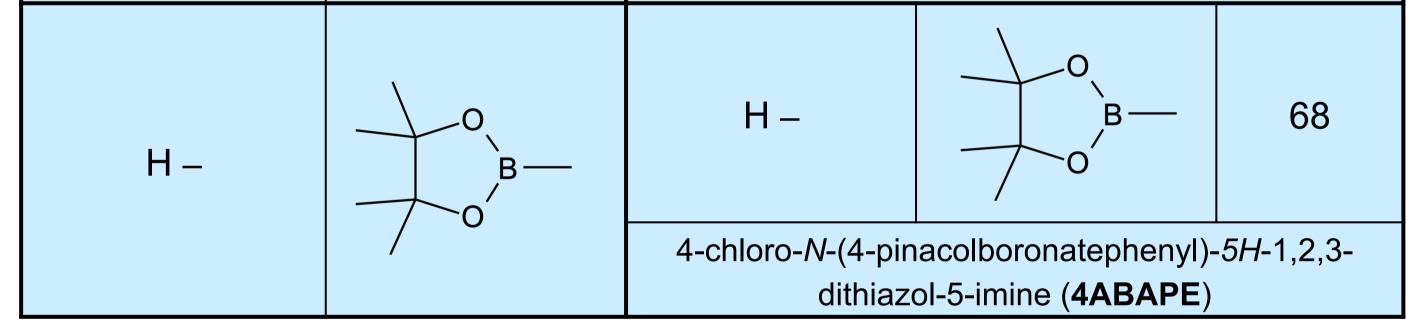
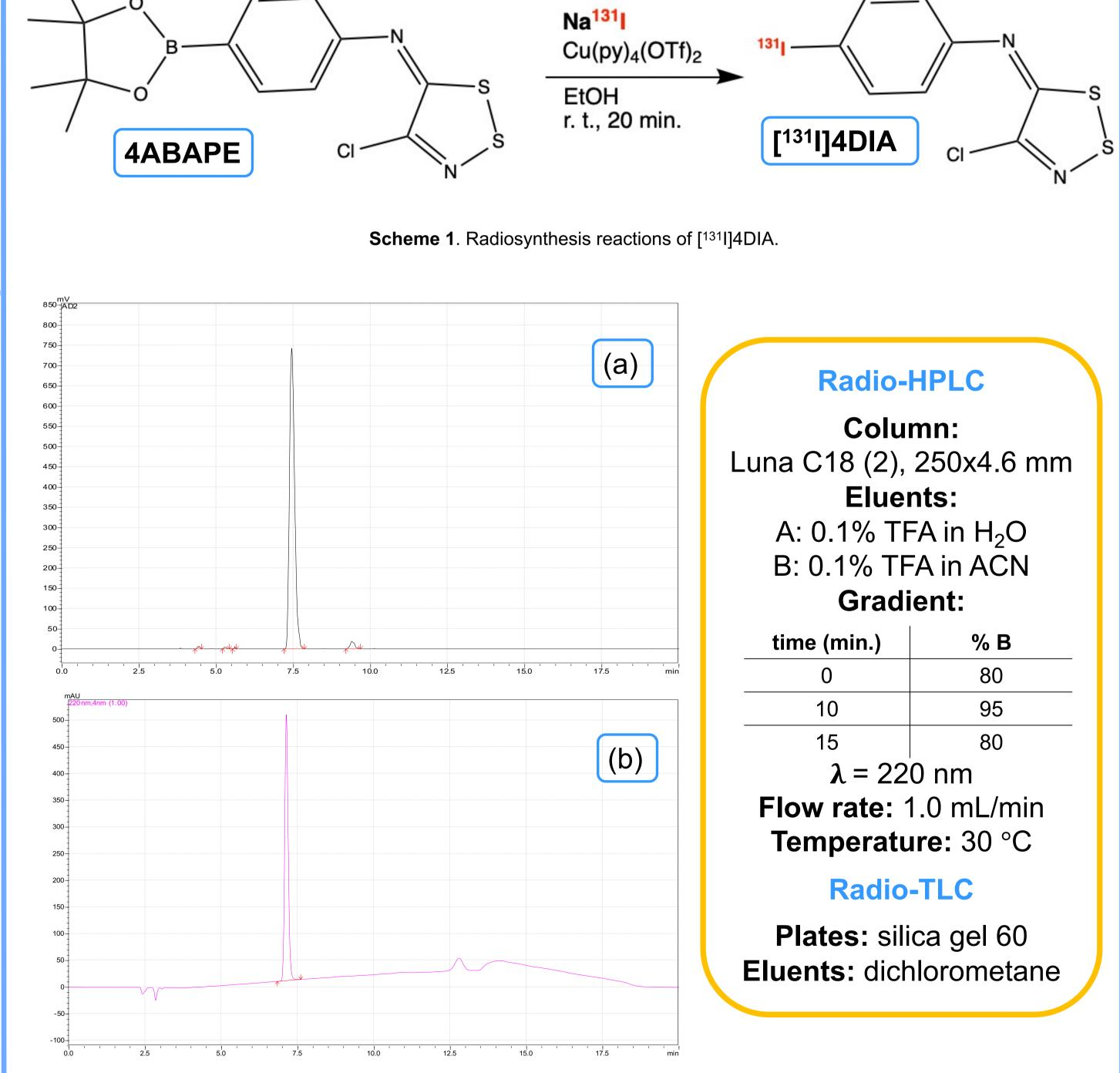


Table 1. Synthesis of boronic acid pinacol esters as a precursors.

LIPOPHILICITY OF REFERENCE STANDARDS

- ✤ Lipophilicity of 3DFA and 4DFA was evaluated by using two methods. The octanol-water partition coefficient (logP) were quantified using the classic shakeflask method. After equilibration and phase separation, the aqueous and octanol phases of all samples were analyzed on HPLC. The logP values were calculated based on the evaluated concentration in the water and octanol phase.
- ✤ In addition, the logk_w was determined by HPLC method, by changing the content/gradient of methanol as the organic phase of the HPLC eluent, thus verifying and extending the information on compounds lipophilicity. Calculation of logk_w based on Synder-Soczewinski equation.

Compound	log P*	log k _w **	
3DFA	2.66	3.84	






Table 2. Lipophilicity of reference standard: *determination by classic extraction method, **determination by HPLC MeOH method.

Scheme 2. HPLC chromatorgams of: (a) [¹³¹I]4DIA radiodetector, (b) 4DIA UV/VIS detector.

RESULTS AND CONCLUSIONS

Precursors for a potential radiopharmaceutical were obtained with high efficiency. Their identity was confirmed using NMR and MS spectroscopy. All synthetized compounds were chemically stable over time (stable for 22 months at 2-8 °C). These results confirm their suitability for wider use in radiosynthesis. The logP parameter for lipophilicity with two methods: for 3DFA and 4DFA were 2.66 and 3.84, while for 4DFA they were 2.47 and 3.78, respectively. As for the lipophilicity, it was reported that compounds with 1 < logP < 3 are characterized by moderate lipophilicity and may be partially bioaccumulated [4]. The promising results of ¹³¹I-iodination provide opportunities to further study develop this radiosynthesis which opens the path to in vitro research. Radiosynthesis occurs under mild conditions, with a short time and with high yield. The developed purification method gives high purity results confirmed by instrumental analysis.

[1] O. Yanagida et al., *Biochim. Biophys. Acta* 1514, 291-302 (2001). [2] M. Scalise et al., *Front. Chem.* **6**, 243 (2018). [3] M. Pociegiel et al., *WKNKO-1*, (2020). [4] R. N. Waterhouse, *Mol. Imaging Biol.* 5(6), 376-89 (2003).

Interdyscyplinarne Studia Doktoranckie

RadFarm - Radiofarmaceutyki dla ukierunkowanej molekularnie diagnostyki i terapii medycznej





Seminarium sprawozdawcze RadFarm, CNBCh, Uniwersytet Warszawski , 21.01.2022